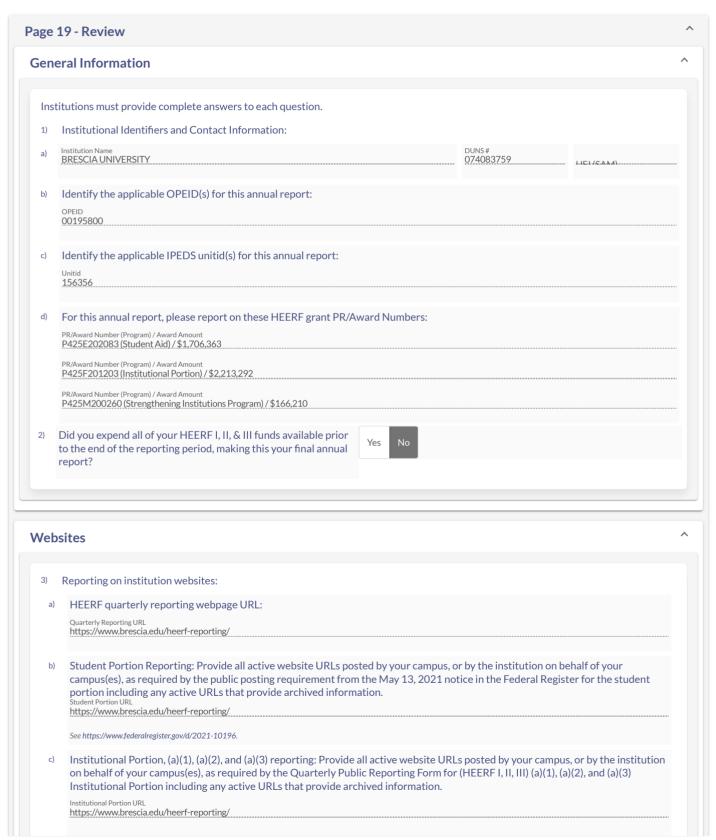


ESF / ESF Reporting / HEER - 074083759 - Year Two - Page 19 - Review

HEER

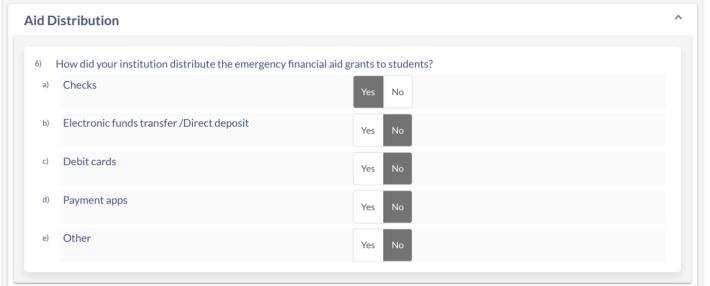
Recipient Reporting Data Collection - Year Two

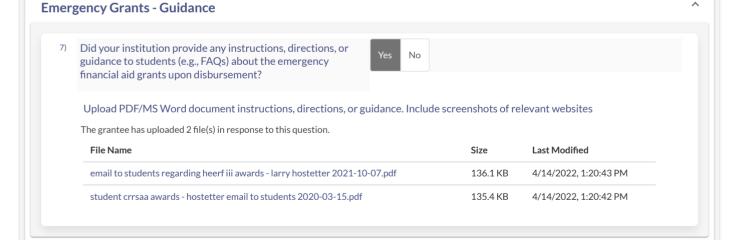
Submitted: dale.cecil@brescia.edu - 3/23/2023, 9:23:20 AM



See https://www2.ed.gov/about/offices/list/ope/heerfreporting.html. **How Aid Helped** How has HEERF helped your institution and your students? HEERF enabled my institution to continue offering planned programs (i.e., programs of study listed in our course catalog) that were at risk of discontinuation due to pandemic-related factors Strongly disagree Disagree Neutral Strongly agree Unable to Determine HEERF enabled my institution to keep student net prices similar to pre-pandemic levels Neutral Strongly agree Unable to Determine Strongly disagree Disagree N/A Net price refers to costs covered by students and their families and is calculated by adding tuition, fees, books, supplies, and living costs and subtracting grant and/or scholarship aid (e.g., Pell grants, HEERF enabled my institution to keep students enrolled by providing them with electronic devices and Internet access Strongly disagree Disagree Neutral Strongly agree N/A Unable to Determine HEERF enabled my institution to keep students enrolled who were at risk of dropping out due to pandemic-related factors by providing direct financial support to students Strongly disagree Disagree Neutral Agree N/A Unable to Determine HEERF enabled my institution to keep faculty, staff, employees, and contractors at full salary levels who were at risk of unemployment due to pandemic-related factors Strongly disagree Disagree Neutral Agree Strongly agree N/A Unable to Determine HEERF enabled my institution to purchase COVID tests, health screening, and the healthcare needed to help students and faculty Strongly disagree Disagree Neutral Strongly agree N/A Unable to Determine **Aid Determination** How did your institution determine which students received emergency financial aid grants to students and how much each student would receive? Please indicate if any of the following strategies were used at least once during the reporting period Did you ask students to apply for funds? Did you use any institutional administrative data (pre-existing No data that did not come from a HEERF-specific application form) in determining the amount of funds awarded to students? Which of these student factors did you prioritize in the grant determination process? Enrollment intensity (i.e., full-time/part-time status, No number of credits the student is taking, etc.) Location (i.e., branch campus) Pell Grant eligibility

	-	
4)	FAFSA data elements	Yes No
5)	On-campus/distance education status	Yes No
6)	On-campus/off-campus living arrangements	Yes No
7)	Academic level	Yes No
8)	Other	Yes No
awa	your institution use a specific methodology to calculate rd amounts that is captured in a flowchart, set of equations, rmula, or other documentation?	Yes No





8) What percentage of students received emergency grants and how much did students receive in emergency grants by fund type and student type? Note: Institutions must provide complete answers to each question.

Emergency Grants - Counts, Student, and Institution Funds

When IPEDS definitions apply (categories labeled with "(IPEDS categories)" in the form), use the same category for each student that is used to report to IPEDS. For the second and third annual HEERF reports (reporting on calendar years 2021 and 2022 in early 2022 and early 2023 respectively), if a student is not reported to IPEDS, for example because they are not enrolled for credit in courses that could lead to an award, then report that student under "Students not categorized in IPEDS." In the fourth, and fifth annual HEERF reports "Students not categorized in IPEDS" will no longer be an option in the form and institutions will need to track all of their students (regardless of if they would be included in IPEDS enrollment counts) and categorize them using the IPEDS classification methodology

Emergency Financial Aid Grants Awarded to Students: Report only disbursements related to Emergency Financial Aid Grants including using those grants to satisfy outstanding accounts. Any disbursements unrelated to Emergency Financial Aid Grants should not be included in the reported expenditures

	Undergraduate ₆ full-time ₇ Pell grant recipients ₈	Undergraduate ₆ full-time ₇ Non- Pell grant recipients ₉	Undergraduate ₆ part-time Pell grant recipients	Undergraduate ₆ part-time Non- Pell grant recipients	Graduate full-time recipients	Graduate part-time recipients	Total
Number of Students How many students were enrolled? (unduplicated count for the reporting period)	Number 367	Number 380	Number 85	Number 145	Number 69	Number 71	Total 1,117
Number of HEERF Student Recipients - Emergency Grants to Students (unduplicated) How many students received HEERF emergency financial aid grants? (unduplicated across all HEERF sections)	Number 367	Number 367	Number 85	Number 60	Number 52	Number 36	Total 967
HEERF (a)(1) Student Aid Portion Amount Disbursed What was the amount disbursed directly to students as Emergency Financial Aid Grants?	Amount \$507,779.00	Amount \$242,517.00	Amount \$62,313.00	Amount \$16,675.00	Amount \$ 40,253.00	Amount \$ 19,903.00	Total \$889,440.00
HEERF (a)(1) Student Aid Portion Amount Disbursed What was the amount of Emergency Financial Aid Grants applied to satisfy student's outstanding account balance upon receiving affirmative	Amount	Amount	Amount	Amount	Amount	Amount	Total
written consent from students to do so? If funds were not used for this purpose, report \$0. Include only amounts that benefited students who directly received Emergency Financial Aid Grants.	\$32,977.00	\$35,223.00	\$8,390.00	\$5,245.00	\$ 3,032.00	\$0.00	\$84,867.00
HEERF (a)(1) Institutional Portion Amount Disbursed What was the amount disbursed directly to students as Emergency Financial Aid Grants?	Amount \$0.00	Amount \$0.00	Amount \$0.00	Amount \$0.00	Amount \$ 0.00	Amount \$ 0.00	Total \$0.00
HEERF (a)(1) Institutional Portion Amount Disbursed What was the amount of Emergency Financial Aid Grants applied to satisfy student's outstanding account balances? If funds were not used for this purpose, report \$0. Include only amounts that benefited students who directly received Emergency Financial Aid Grants.	Amount \$0.00	Amount \$0.00	Amount \$0.00	Amount \$0.00	Amount \$0.00	Amount \$ 0.00	Total \$0.00

⁶For students in both undergraduate and graduate categories, classify as a graduate student.

Emergency Grants - (a)(2), (a)(3), and (a)(4) Funds

8) What percentage of students received emergency grants and how much did students receive in emergency grants by fund type and student type?

Note: Institutions must provide complete answers to each question.

a) Complete the following table:

When IPEDS definitions apply (categories labeled with "(IPEDS categories)" in the form), use the same category for each student that is used to report to IPEDS. For the second and third annual HEERF reports (reporting on calendar years 2021 and 2022 in early 2022 and early 2023 respectively), if a student is not reported to IPEDS, for example because they are not enrolled for credit in courses that could lead to an award, then report that student under "Students not categorized in IPEDS." In the fourth, and fifth annual HEERF reports "Students not categorized in IPEDS" will no longer be an option in the form and institutions will need to track all of their students (regardless of if they would be included in IPEDS enrollment counts) and categorize them using the IPEDS classification methodology

Emergency Financial Aid Grants Awarded to Students: Report only disbursements related to Emergency Financial Aid Grants including using those grants to satisfy outstanding accounts. Any disbursements unrelated to Emergency Financial Aid Grants should not be included in the reported expenditures

	Undergraduate ₆ full-time ₇ Pell grant recipients ₈	Undergraduate ₆ full-time ₇ Non- Pell grant recipients ₉	Undergraduate ₆ part-time Pell grant recipients	Undergraduate ₆ part-time Non- Pell grant recipients	Graduate full-time recipients	Graduate part-time recipients	Total
HEERF (a)(2) Amount Disbursed (HBCUs, TCCUs, MSIs, and SIP) What was the amount disbursed directly to students as Emergency Financial Aid Grants? If funds were not used for this purpose, report \$0.	Amount \$0.00	Amount \$ 0.00	Amount \$0.00	Amount \$0.00	Amount \$0.00	Amount \$0.00	Total \$0.00
HEERF (a)(2) Amount Disbursed (HBCUs, TCCUs, MSIs, and SIP) What was the amount of Emergency Financial Aid Grants applied to satisfy student's outstanding account balances? If funds were not used for this purpose, report \$0. Include only amounts that benefited students who directly received Emergency Financial Aid Grants.	Amount \$0.00	Amount \$ 0.00	Amount \$ 0.00	Amount \$ 0.00	Amount \$0.00	Amount \$0.00	Total \$0.00

 $^{^6}$ For students in both undergraduate and graduate categories, classify as a graduate student.

Emergency Grants - Min/Max, Calculated Totals, and Averages

What percentage of students received emergency grants and how much did students receive in emergency grants by fund type and student type?

Note: Institutions must provide complete answers to each question.

a) Complete the following table:

When IPEDS definitions apply (categories labeled with "(IPEDS categories)" in the form), use the same category for each student that is used to report to IPEDS. For the second and third annual HEERF reports (reporting on calendar years 2021 and 2022 in early 2022 and early 2023 respectively), if a student is not reported to IPEDS, for example because they are not enrolled for credit in courses that could lead to an award, then report that student under "Students not categorized in IPEDS." In the third, fourth, and fifth annual HEERF reports "Students

⁷For students who had multiple enrollment intensities, classify as full-time.

⁸Designate the student as a Pell grant recipient if the student was a Pell grant recipient at any time within the applicable reporting period.

⁹Includes non-FAFSA filers.

 $^{^{7}} Students\ that\ are\ not\ considered\ undergraduate\ or\ graduate\ students, for\ example,\ non-credit\ students.$

⁸For students who had multiple enrollment intensities, classify as full-time.

⁹Designate the student as a Pell grant recipient if the student was a Pell grant recipient at any time within the applicable reporting period.

Emergency Financial ARB Graints Awarded to studence repoint this weblines the Heaville the theory of the thing the thing the thing the satisfy of the thing the thing the thing the thing the satisfy of the thing the thing the thing the satisfy of the thing the thing the thing the thing the satisfy of the thing the thing the thing the thing the satisfy of the thing the thing

satisfy outstanding accounts. Any	uispursements unite	elated to Ellier gency	Financial Ald Grants	snoula not be include	ea in the report	ea expenditure	S
	Undergraduate ₆ full-time ₇ Pell grant recipients ₈	Undergraduate ₆ full-time ₇ Non- Pell grant recipients ₉	Undergraduate ₆ part-time Pell grant recipients	Undergraduate ₆ part-time Non- Pell grant recipients	Graduate full-time recipients	Graduate part-time recipients	Total
Minimum and maximum award Minimum (non-zero amount) combined (combined across HEERF funds) amount awarded to any one student who received any HEERF funds.	Amount \$580.00	Amount \$150.00	Amount \$ 205.00	Amount \$78.00	Amount \$720.00	Amount \$ 300.00	Overall Minim \$78.00
Minimum and maximum award Maximum combined (combined across HEERF funds) amount awarded to any one student who received any HEERF funds.	Amount \$20,857.00	Amount \$12,562.00	Amount \$ 6,359.00	Amount \$11,654.00	Amount \$2,083.00	Amount \$720.00	Overall Maxi \$20,857.00
HEERF Amount of Grants Disbursed What was the amount of grants disbursed to students through all HEERF funds?	Amount \$540,756.00	Amount \$277,740.00	Amount \$70,703.00	Amount \$21,920.00	Amount \$43,285.00	Amount \$19,903.00	Total \$974,307.00
Average HEERF Amount Awarded Among students who received HEERF emergency financial aid grants, what was the average award amount per student?	Amount \$1,473.45	Amount \$756.78	Amount \$831.80	Amount \$365.33	Amount \$832.40	Amount \$552.86	Total \$1,007.56

⁶For students in both undergraduate and graduate categories, classify as a graduate student.

Emergency Grants - Title IV

What percentage of students received emergency grants and how much did students receive in emergency grants by fund type and student type?

Note: Institutions must provide complete answers to each question.

b) Among the students enrolled in your institution, how many were NOT Title IV eligible throughout their enrollment during the reporting period?

Enrolled Students Not Eligible 46

Based on the Department's Final Regulations issued on May 14, 2021 (86 FR 26608, available at https://www.federalregister.gov/d/2021-10190), students are not required to be eligible for Title IV student financial aid in order to receive HEERF emergency financial aid grants. Title IV eligibility for this question is based on the number of students for whom the institution has received an Institutional Student Information Record (ISIR) plus the number of students who completed any alternative form developed by the institution. In reporting these data, students should be classified as Title IV eligible if they were determined to be Title IV eligible at any point during the reporting period.

- The percentage of students enrolled in your institution who were NOT Title IV eligible throughout their enrollment during the reporting period is Percentage of Enrolled Students Not Eligible 4 12%
- c) Among students who received emergency financial aid grants, how many were NOT Title IV eligible throughout their enrollment during the reporting period?

 Students Not Eligible Who Received Grants
 41
 - The percentage of students who received emergency financial aid grants who were not Title IV eligible throughout their enrollment during the reporting period is

 $^{^{7}}$ Students that are not considered undergraduate or graduate students, for example, non-credit students.

 $^{^{8}}$ For students who had multiple enrollment intensities, classify as full-time.

⁹Designate the student as a Pell grant recipient if the student was a Pell grant recipient at any time within the applicable reporting period.

Percentage of Students Not Eligible Who Received Grants

Emergency Grants - Race/Ethnicity

8) What percentage of students received emergency grants and how much did students receive in emergency grants by fund type and student type?

Note: Institutions must provide complete answers to each question.

d) What number of students were enrolled, what number received emergency grants, and how much grant aid did the students receive by IPEDS race/ethnicity categories?

Race/Ethnicity (IPEDS categories)	Enrolled student count (unduplicated)	Number of students who received at least one Emergency Financial Aid Grant (unduplicated)	What was the total amount of Emergency Financial Aid Grants disbursed to students through all HEERF funds?	Average HEERF Amount Awarded
American Indian or Alaska Native	Count 3	Number 3	Amount \$ 2,708.00	Amount \$902.67
Asian	Count 14	Number 10	Amount \$ 10,075.00	Amount \$1,007.50
Black or African American	Count 123	Number 120	Amount \$ 125,001.00	Amount \$1,041.68
Hispanic/Latino	Count 69	Number 60	Amount \$62,184.00	Amount \$1,036.40
Native Hawaiian or Other Pacific Islander	Count 6	Number 6	Amount \$ 9,870.00	Amount \$1,645.00
White	Count 700	Number 608	Amount \$ 623,770.00	Amount \$1,025.94
Two or more races	Count 3	Number 2	Amount \$ 2,260.00	Amount \$1,130.00
Race/ethnicity unknown	Count 153	Number 117	Amount \$ 108,829.00	Amount \$930.16
Nonresident alien	Count 46	Number 41	Amount \$ 29,610.00	Amount \$722.20
Students not categorized in IPEDS	Count 0	Number O	Amount \$ 0.00	Amount

Emergency Grants - Gender and Age

What percentage of students received emergency grants and how much did students receive in emergency grants by fund type and student type?

 $\textbf{Note:}\ Institutions\ must\ provide\ complete\ answers\ to\ each\ question.$

What number of students were enrolled, what number received emergency grants, and how much grant aid did the students receive by IPEDS gender categories?

Gender/Age (IPEDS categories)	Enrolled student count (unduplicated)	Number of students who received at least one Emergency Financial Aid Grant (unduplicated)	What was the total amount of grants disbursed to students through all HEERF funds?	Average HEERF Amount Awarded
Men	Count 386	Number 326	Amount \$ 326,982.00	Amount \$1,003.01
Women	Count 731	Number 641	Amount \$ 647,325,00	Amount \$1,009.87
Students not categorized in IPEDS	Count 0	Number 0	Amount \$ 0.00	Amount
f) What number of students were en	rolled, what number receive	ed emergency grants and	d how much grant aid dic	I the students receive

Institutions should follow IPEDS Fall enrollment guidelines (https://nces.ed.gov/ipeds/use-the-data/survey-components/8/fall-enrollment) for when to capture a student's age. For example, institutions operating on a traditional academic year calendar (semester, trimester, quarter, or 4-1-4) report Fall enrollment as of the institution's official fall reporting date or the institution of the instiOctober 15. Institutions operating on a calendar that differs by program or that enrolls students on a continuous basis (referred to as program reporters) report Fall enrollment as students or a continuous basis (referred to as program reporters) report Fall enrollment as students or a continuous basis (referred to as program reporters) report Fall enrollment as students or a continuous basis (referred to as program reporters) report Fall enrollment as students or a continuous basis (referred to as program reporters) report Fall enrollment as students or a continuous basis (referred to as program reporters) report Fall enrollment as students or a continuous basis (referred to as program reporters) report Fall enrollment as students or a continuous basis (referred to as program reporters) report Fall enrollment as students or a continuous basis (referred to as program reporters) report Fall enrollment as students or a continuous basis (referred to as program reporters) report Fall enrollment as students or a continuous basis (referred to as program reporters) report Fall enrollment as students or a continuous basis (referred to as program reporters) report Fall enrollment as students or a continuous basis (referred to as program reporters) report Fall enrollment as students or a continuous basis (referred to as program reporters) report Fall enrollment as students or a continuous basis (referred to as program reporters) report Fall enrollment as students or a continuous basis (referred to as program reporters) report Fall enrollment as students or a continuous basis (referred to as program reporters) report Fall enrollment as students or a continuous basis (referred to as program reporters) report Fall enrollment as students or a continuous basis (referred to as program reporters) report Fall enrollment as students or a continuous basis (referred to as program reporters) report Fall enrollment as students or a continuous basis (referred to as program reporters) report fall enrollment as students or a continuouenrolled any time during the period August 1 and October 31.

Ages 25 and older	Count 368	Number 320	Amount \$ 312,376.00	Amount \$976.18
Ages 24 and younger	Count	Number	Amount	Amount
	732	643	\$ 660,217.00	\$1,026.78
Age not available in administrative records (e.g., IPEDS, FAFSA, etc.)	Count	Number	Amount	Amount
	17	4	\$ 1,714.00	\$428.50

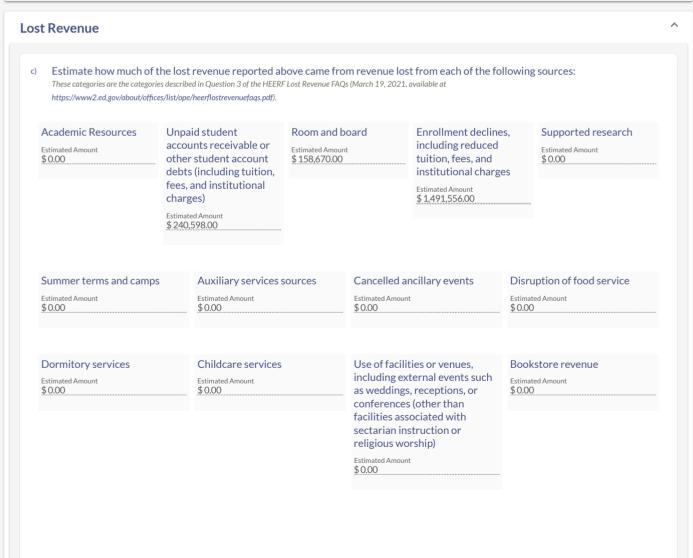
stitu	utional Expenditures				
))	Institutional expenditures				
	Has your institution designated HEERF paper specific purpose or budget objective in full (for example, operation and maintenance programs, residential programs, future in	uture calendar years e of plant, academic	Yes No		
1)	If no, are HEERF program funds being reneeded?	eserved for use as	Yes No		
b)	Provide the total amount of HEERF fund	s expended during the	reporting period o	on each of the following categories:	
	Providing additional Emergency Finance	ial Aid Grants to stude	nts.		
	Amount in (a)(1) institutional dollars \$0.00	Amount in (a)(2) dollars, if ap \$0.00	plicable	Amount in (a)(3) dollars, if applicable \$0.00	
	Explanatory Notes				
	n/a				
					11

	Amount in (a)(2) dollars, if applicable \$0.00	Amount in (a)(3) dollars, if applicable \$0.00
Explanatory Notes n/a		
ndirect cost recovery/facilities and	administrative costs charged on the gran	nts.
mount in (a)(1) institutional dollars 0.00	Amount in (a)(2) dollars, if applicable \$0.00	Amount in (a)(3) dollars, if applicable \$0.00
Explanatory Notes n/a		
overing the cost of providing addit	tional technology hardware to students, s	such as laptops or tablets, or covering the adde
nount in (a)(1) institutional dollars 0.00	Amount in (a)(2) dollars, if applicable \$0.00	Amount in (a)(3) dollars, if applicable \$0.00
Explanatory Notes n/a		
roviding or subsidizing the costs o	f high-speed internet to students or facu	lty to transition to an online environment.
nount in (a)(1) institutional dollars 0.00	Amount in (a)(2) dollars, if applicable \$ 0.00	Amount in (a)(3) dollars, if applicable \$0.00
Explanatory Notes n/a		
ubsidizing off-campus housing cos	ts due to dormitory closures or decisions	to limit housing to one student per room;
ubsidizing housing costs to reduce e isolated; paying travel expenses therruptions. nount in (a)(1) institutional dollars	housing density; paying for hotels or oth for students who need to leave campus e	er off-campus housing for students who need arly due to coronavirus infections or campus Amount in (a)(3) dollars, if applicable
ubsidizing housing costs to reduce e isolated; paying travel expenses therruptions. mount in (a)(1) institutional dollars 0.00	housing density; paying for hotels or oth for students who need to leave campus e	er off-campus housing for students who need arly due to coronavirus infections or campus
ubsidizing housing costs to reduce e isolated; paying travel expenses therruptions. nount in (a)(1) institutional dollars 0.00 Explanatory Notes	housing density; paying for hotels or oth for students who need to leave campus e	er off-campus housing for students who need arly due to coronavirus infections or campus Amount in (a)(3) dollars, if applicable
ubsidizing housing costs to reduce a isolated; paying travel expenses the terruptions. nount in (a)(1) institutional dollars 0.00 Explanatory Notes n/a ubsidizing food service to reduce of	housing density; paying for hotels or oth for students who need to leave campus e Amount in (a)(2) dollars, if applicable \$0.00 density in eating facilities, to provide pre-	er off-campus housing for students who need arly due to coronavirus infections or campus Amount in (a)(3) dollars, if applicable \$0.00
ubsidizing housing costs to reduce e isolated; paying travel expenses the terruptions. nount in (a)(1) institutional dollars 0.00 Explanatory Notes n/a ubsidizing food service to reduce of perations to accommodate social conduct in (a)(1) institutional dollars	housing density; paying for hotels or oth for students who need to leave campus e Amount in (a)(2) dollars, if applicable \$0.00 density in eating facilities, to provide pre-	er off-campus housing for students who need arly due to coronavirus infections or campus Amount in (a)(3) dollars, if applicable \$0.00
ubsidizing housing costs to reduce e isolated; paying travel expenses the terruptions. mount in (a)(1) institutional dollars 0.00 Explanatory Notes n/a ubsidizing food service to reduce of perations to accommodate social of mount in (a)(1) institutional dollars 0.00 Explanatory Notes mount in (a)(1) institutional dollars 0.00	housing density; paying for hotels or oth for students who need to leave campus e Amount in (a)(2) dollars, if applicable \$0.00 density in eating facilities, to provide predistancing. Amount in (a)(2) dollars, if applicable	er off-campus housing for students who need arly due to coronavirus infections or campus Amount in (a)(3) dollars, if applicable \$0.00 packaged meals, or to add hours to food servi
ubsidizing housing costs to reduce e isolated; paying travel expenses the terruptions. mount in (a)(1) institutional dollars 0.00 Explanatory Notes n/a ubsidizing food service to reduce of perations to accommodate social of mount in (a)(1) institutional dollars 0.00 Explanatory Notes n/a	housing density; paying for hotels or oth for students who need to leave campus e Amount in (a)(2) dollars, if applicable \$0.00 density in eating facilities, to provide predistancing. Amount in (a)(2) dollars, if applicable \$0.00	er off-campus housing for students who need arly due to coronavirus infections or campus Amount in (a)(3) dollars, if applicable \$0.00 Amount in (a)(3) dollars, if applicable Packaged meals, or to add hours to food servi
ubsidizing housing costs to reduce e isolated; paying travel expenses to return terruptions. mount in (a)(1) institutional dollars 0.00 Explanatory Notes n/a ubsidizing food service to reduce operations to accommodate social of mount in (a)(1) institutional dollars 0.00 Explanatory Notes n/a explanatory Notes n/a	housing density; paying for hotels or oth for students who need to leave campus e Amount in (a)(2) dollars, if applicable \$0.00 density in eating facilities, to provide predistancing. Amount in (a)(2) dollars, if applicable \$0.00	er off-campus housing for students who need arly due to coronavirus infections or campus Amount in (a)(3) dollars, if applicable \$0.00 Amount in (a)(3) dollars, if applicable Packaged meals, or to add hours to food service Amount in (a)(3) dollars, if applicable \$0.00
ubsidizing housing costs to reduce e isolated; paying travel expenses the terruptions. mount in (a)(1) institutional dollars 0.00 Explanatory Notes n/a ubsidizing food service to reduce of perations to accommodate social of mount in (a)(1) institutional dollars 0.00 Explanatory Notes n/a	housing density; paying for hotels or oth for students who need to leave campus e Amount in (a)(2) dollars, if applicable \$0.00 density in eating facilities, to provide predistancing. Amount in (a)(2) dollars, if applicable \$0.00	er off-campus housing for students who need arly due to coronavirus infections or campus Amount in (a)(3) dollars, if applicable \$0.00 packaged meals, or to add hours to food service Amount in (a)(3) dollars, if applicable

Campus safety and operations.

ncluding costs or expenses related to the disinfe mount in (a)(1) institutional dollars 5 73,155.00	cting and cleaning of dorms and other campus facilities, pur Amount in (a)(2) dollars, if applicable 1r \$ 0.00	rchases of versonal protective eauinment (PPE), vurchases of cleani 1c Amount in (a)(3) dollars, if applicable \$0.00
Explanatory Notes n/a		
	ditional instructional equipment and supp sharing equipment or supplies during a si	lies (such as laboratory equipment or computer ngle class period and to provide time for
mount in (a)(1) institutional dollars 0.00	Amount in (a)(2) dollars, if applicable \$ 0.00	Amount in (a)(3) dollars, if applicable \$0.00
	90.00	\$0.00
Explanatory Notes n/a		
urchasing faculty and staff traini ddition to their regular job respo		nal funds to staff who are providing training in
mount in (a)(1) institutional dollars	Amount in (a)(2) dollars, if applicable \$0.00	Amount in (a)(3) dollars, if applicable \$0.00
Explanatory Notes n/a		
		distance learning, or upgrading campus wi-fi
ccess or extending open network mount in (a)(1) institutional dollars 0.00	xs to parking lots or public spaces, etc. Amount in (a)(2) dollars, if applicable \$0.00	Amount in (a)(3) dollars, if applicable \$0.00
Explanatory Notes n/a	***************************************	
mplementing evidence-based pra	actices to monitor and suppress coronavir	us in accordance with public health guidelines.
ncluding funding to cover the cost of vaccine dis mount in (a)(1) institutional dollars	tribution. Amount in (a)(2) dollars, if applicable	Amount in (a)(3) dollars, if applicable
0.00	\$ 0.00	\$0.00
Explanatory Notes n/a		
ecent unemployment of a family		ry to receive a financial aid adjustment due to th r circumstances, described in section 479A of th
Higher Education Act of 1965. mount in (a)(1) institutional dollars 0.00	Amount in (a)(2) dollars, if applicable \$0.00	Amount in (a)(3) dollars, if applicable \$0.00
Explanatory Notes	XXXX	X
n/a		
-		what may be appropriately included in an estimate of lost revenue.
Replacing lost revenue from all so lease see the Department's HEERF Lost Revenu mount in (a)(1) institutional dollars 1,818,090.00		what may be appropriately included in an estimate of lost revenue. Amount in (a)(3) dollars, if applicable \$0.00

Amount in (a)(1) institutional dollars \$3,796.00		
Explanatory Notes Outreach to Financial Aid applicant	cs	
Other uses of (a)(2) or (a)(3) fund	ls, if applicable.	
	Amount in (a)(2) dollars, if applicable \$0.00	Amount in (a)(3) dollars, if applicable \$0.00
Explanatory Notes n/a		h
Annual Institutional Expenditure	es for each Program	
Amount in (a)(1) institutional dollars \$1,895,041.00	Amount in (a)(2) dollars, if applicable \$72,734.00	Amount in (a)(3) dollars, if applicable \$0.00
Total of Institutional Annual Exp	enditures	
Amount in all institutional dollars \$1,967,775.00		



Parking revenue	Lease revenue	Royalties	Other operating revenue
Estimated Amount \$ 0.00	Estimated Amount \$ 0.00	Estimated Amount \$ 0.00	Estimated Amount \$ 0.00
Total (a)(1) lost revenue funds	Total (a)(2) lost revenue funds	Total (a)(3) lost revenue funds	TOTAL LOST REVENUE HEERF
\$ 1,818,090.00	\$72,734.00	\$0.00	\$1,890,824.00
			Estimated amounts need to sum to amounts reported in 9a
Briefly describe the "other op	erating revenue" reported above:		
Brief description			
			//

Enrollment - Academic 10) Provide the unduplicated count of students who were enrolled at least once as a degree/certificate seeking student within the reporting period and their enrollment status at the end reporting period. The three statuses (completed, withdrawn, and still enrolled) need to add up to the total number of students enrolled. Calendar year 2021: Enrollment status for all degree/certificate seeking students Complete the following table for the applicable reporting period Number of Number of degree/certificate seeking students degree/certificate seeking students who did not who did not complete and Number of complete during withdrew from degree/certificate your institution the reporting seeking students Number of period but were (i.e., no who completed a degree/certificate still enrolled at completion program at your seeking students your institution record during the institution during (i.e., last reporting period the reporting enrollment and the last period record at the end enrollment of the reporting record at the end period is not a of the reporting withdraw record) period is a withdraw record) Academic level **UNDERGRADUATE STUDENTS** 977 127 807 43 For students in both undergraduate and graduate categories, classify as a graduate student Academic level **GRADUATE STUDENTS** For students in both undergraduate and graduate categories, classify as a graduate student Pell grant status (undergraduates only) PELL GRANT RECIPIENTS Number Number Number 452 357 30 Designate the student as a Pell grant recipient if the student was a Pell grant recipient at any time within the applicable reporting period

	Number of degree/certificate seeking students	Number of degree/certificate seeking students who completed a program at your institution during the reporting period	Number of degree/certificate seeking students who did not complete during the reporting period but were still enrolled at your institution (i.e., last enrollment record at the end of the reporting period is not a withdraw record)	Number of degree/certificate seeking students who did not complete and withdrew from your institution (i.e., no completion record during the reporting period and the last enrollment record at the end of the reporting period is a withdraw record)
Pell grant status (undergraduates only) NON-PELL GRANT RECIPIENTS Designate the student as a Pell grant recipient if the student was a Pell grant recipient at any time within the applicable reporting period	Number 525	Number 62	Number 450	Number 13
Enrollment intensity PART-TIME For students who had multiple enrollment intensities, classify as full-time	Number 301	Number 44	Number 248	Number 9
Enrollment intensity FULL-TIME For students who had multiple enrollment intensities, classify as full-time	Number 816	Number 136	Number 644	Number 36

Calendar year 2020: Enrollment status for all degree/certificate seeking students

b) Complete the following table

	Number of degree/certificate seeking students enrolled during the calendar year	Number of degree/certificate seeking students who completed a program at your institution during the calendar year	Number of degree/certificate seeking students who did not complete calendar year but were still enrolled at your institution (i.e., last enrollment record at the end of the calendar year is not a withdraw record)	Number of degree/certificate seeking students who did not complete calendar year and withdrew from your institution (i.e., no completion record and the last enrollment record at the end of the calendar year is a withdraw record)
Academic level UNDERGRADUATE STUDENTS For students in both undergraduate and graduate categories, classify as a graduate student	Number	Number	Number	Number
	1,023	133	836	54
Academic level GRADUATE STUDENTS For students in both undergraduate and graduate categories, classify as a graduate student	Number	Number	Number	Number
	132	43	85	4

	Number of degree/certificate seeking students enrolled during the calendar year	Number of degree/certificate seeking students who completed a program at your institution during the calendar year	Number of degree/certificate seeking students who did not complete calendar year but were still enrolled at your institution (i.e., last enrollment record at the end of the calendar year is not a withdraw record)	Number of degree/certificate seeking students who did not complete calendar year and withdrew from your institution (i.e., no completion record and the last enrollment record at the end of the calendar year is a withdraw record)
Pell grant status (undergraduates only) PELL GRANT RECIPIENTS Designate the student as a Pell grant recipient if the student was a Pell grant recipient at any time within the applicable reporting period	Number	Number	Number	Number
	480	41	401	38
Pell grant status (undergraduates only) NON-PELL GRANT RECIPIENTS Designate the student as a Pell grant recipient if the student was a Pell grant recipient at any time within the applicable reporting period	Number	Number	Number	Number
	543	92	435	16
Enrollment intensity PART-TIME For students who had multiple enrollment intensities, classify as full-time	Number 162	Number 35	Number 120	Number 7
Enrollment intensity FULL-TIME For students who had multiple enrollment intensities, classify as full-time	Number	Number	Number	Number
	993	141	801	51

Calendar year 2019: Enrollment status for all degree/certificate seeking students

 $^{\text{c)}}\quad \text{ Complete the following table}\\$

	Number of degree/certificate seeking students enrolled during the calendar year	Number of degree/certificate seeking students who completed a program at your institution during the calendar year	Number of degree/certificate seeking students who did not complete calendar year but were still enrolled at your institution (i.e., last enrollment record at the end of the calendar year is not a withdraw record)	Number of degree/certificate seeking students who did not complete calendar year and withdrew from your institution (i.e., no completion record and the last enrollment record at the end of the calendar year is a withdraw record)
Academic level UNDERGRADUATE STUDENTS For students in both undergraduate and graduate categories, classify as a graduate student	Number 1,094	Number 178	Number 858	Number 58

	Number of degree/certificate seeking students enrolled during the calendar year	Number of degree/certificate seeking students who completed a program at your institution during the calendar year	Number of degree/certificate seeking students who did not complete calendar year but were still enrolled at your institution (i.e., last enrollment record at the end of the calendar year is not a withdraw record)	Number of degree/certificate seeking students who did not complete calendar year and withdrew from your institution (i.e., no completion record and the last enrollment record at the end of the calendar year is a withdraw record)
Academic level GRADUATE STUDENTS For students in both undergraduate and graduate categories, classify as a graduate student	Number 116	Number 38	Number 77	Number 1
Pell grant status (undergraduates only) PELL GRANT RECIPIENTS Designate the student as a Pell grant recipient if the student was a Pell grant recipient at any time within the applicable reporting period	Number	Number	Number	Number
	481	50	383	48
Pell grant status (undergraduates only) NON-PELL GRANT RECIPIENTS Designate the student as a Pell grant recipient if the student was a Pell grant recipient at any time within the applicable reporting period	Number 613	Number 128	Number 475	Number 10
Enrollment intensity PART-TIME For students who had multiple enrollment intensities, classify as full-time	Number	Number	Number	Number
	193	49	136	8
Enrollment intensity FULL-TIME For students who had multiple enrollment intensities, classify as full-time	Number	Number	Number	Number
	1,017	167	799	51

Provide the unduplicated count of students who were enrolled at least once as a degree/certificate seeking student within the reporting period and their enrollment status at the end reporting period. The three statuses (completed, withdrawn, and still enrolled) need to add up to the total number of students enrolled. Calendar year 2021: Enrollment status for all degree/certificate seeking students a) Complete the following table for the applicable reporting period

	Number of degree/certificate seeking students	Number of degree/certificate seeking students who completed a program at your institution during the reporting period	Number of degree/certificate seeking students who did not complete during the reporting period but were still enrolled at your institution (i.e., last enrollment record at the end of the reporting period is not a withdraw record)	Number of degree/certificate seeking students who did not complete and withdrew from your institution (i.e., no completion record during the reporting period and the last enrollment record at the end of the reporting period is a withdraw record)
Race/ethnicity (IPEDS categories) AMERICAN INDIAN OR ALASKA NATIVE	Number 3	Number O	Number 3	Number 0
Race/ethnicity (IPEDS categories) ASIAN	Number 14	Number 2	Number 12	Number 0
Race/ethnicity (IPEDS categories) BLACK OR AFRICAN AMERICAN	Number 123	Number 22	Number 89	Number 12
Race/ethnicity (IPEDS categories) HISPANIC/LATINO	Number 69	Number 10	Number 58	Number 1
Race/ethnicity (IPEDS categories) NATIVE HAWAIIAN OR OTHER PACIFIC ISLANDER	Number 6	Number 2	Number 4	Number 0
Race/ethnicity (IPEDS categories) WHITE	Number 700	Number 119	Number 557	Number 24
Race/ethnicity (IPEDS categories) TWO OR MORE RACES	Number 3	Number O	Number 3	Number O
Race/ethnicity (IPEDS categories) RACE/ETHNICITY UNKNOWN	Number 153	Number 25	Number 120	Number 8
Race/ethnicity (IPEDS categories) NONRESIDENT ALIEN	Number 46	Number O	Number 46	Number 0

Calendar year 2020: Enrollment status for all degree/certificate seeking students

b) Complete the following table

	Number of degree/certificate seeking students enrolled during the calendar year	Number of degree/certificate seeking students who completed a program at your institution during the calendar year	Number of degree/certificate seeking students who did not complete calendar year but were still enrolled at your institution (i.e., last enrollment record at the end of the calendar year is not a withdraw record)	Number of degree/certificate seeking students who did not complete calendar year and withdrew from your institution (i.e., no completion record and the last enrollment record at the end of the calendar year is a withdraw record)
Race/ethnicity (IPEDS categories) AMERICAN INDIAN OR ALASKA NATIVE	Number 7	Number 1	Number 5	Number 1
Race/ethnicity (IPEDS categories) ASIAN	Number 29	Number 4	Number 24	Number 1
Race/ethnicity (IPEDS categories) BLACK OR AFRICAN AMERICAN	Number 142	Number 19	Number 113	Number 10
Race/ethnicity (IPEDS categories) HISPANIC/LATINO	Number 89	Number 18	Number 69	Number 2
Race/ethnicity (IPEDS categories) NATIVE HAWAIIAN OR OTHER PACIFIC ISLANDER	Number 2	Number O	Number 2	Number O
Race/ethnicity (IPEDS categories) WHITE	Number 727	Number 103	Number 593	Number 31
Race/ethnicity (IPEDS categories) TWO OR MORE RACES	Number 4	Number 1	Number 2	Number 1
Race/ethnicity (IPEDS categories) RACE/ETHNICITY UNKNOWN	Number 149	Number 29	Number 107	Number 13
Race/ethnicity (IPEDS categories) NONRESIDENT ALIEN	Number 6	Number 1	Number 5	Number 0

Calendar year 2019: Enrollment status for all degree/certificate seeking students

c) Complete the following table

	Number of degree/certificate seeking students enrolled during the calendar year	Number of degree/certificate seeking students who completed a program at your institution during the calendar year	Number of degree/certificate seeking students who did not complete calendar year but were still enrolled at your institution (i.e., last enrollment record at the end of the calendar year is not a withdraw record)	Number of degree/certificate seeking students who did not complete calendar year and withdrew from your institution (i.e., no completion record and the last enrollment record at the end of the calendar year is a withdraw record)
Race/ethnicity (IPEDS categories) AMERICAN INDIAN OR ALASKA NATIVE	Number 6	Number 1	Number 5	Number 0
Race/ethnicity (IPEDS categories) ASIAN	Number 22	Number 1	Number 21	Number 0
Race/ethnicity (IPEDS categories) BLACK OR AFRICAN AMERICAN	Number 148	Number 24	Number 111	Number 13
Race/ethnicity (IPEDS categories) HISPANIC/LATINO	Number 87	Number 15	Number 69	Number 3
Race/ethnicity (IPEDS categories) NATIVE HAWAIIAN OR OTHER PACIFIC ISLANDER	Number 3	Number 0	Number 3	Number 0
Race/ethnicity (IPEDS categories) WHITE	Number 778	Number 140	Number 603	Number 35
Race/ethnicity (IPEDS categories) TWO OR MORE RACES	Number 4	Number 0	Number 4	Number 0
Race/ethnicity (IPEDS categories) RACE/ETHNICITY UNKNOWN	Number 151	Number 32	Number 111	Number 8
Race/ethnicity (IPEDS categories) NONRESIDENT ALIEN	Number 11	Number 3	Number 8	Number 0

10) Provide the unduplicated count of students who were enrolled at least once as a degree/certificate seeking student within the reporting period and their enrollment status at the end reporting period. The three statuses (completed, withdrawn, and still enrolled) need to add up to the total number of students enrolled. Calendar year 2021: Enrollment status for all degree/certificate seeking students ^

Complete the following table for the applicable reporting period

	Number of degree/certificate seeking students	Number of degree/certificate seeking students who completed a program at your institution during the reporting period	Number of degree/certificate seeking students who did not complete during the reporting period but were still enrolled at your institution (i.e., last enrollment record at the end of the reporting period is not a withdraw record)	Number of degree/certificate seeking students who did not complete and withdrew from your institution (i.e., no completion record during the reporting period and the last enrollment record at the end of the reporting period is a withdraw record)
Gender (IPEDS categories) WOMEN	Number	Number	Number	Number
	731	143	560	28
Gender (IPEDS categories) MEN	Number	Number	Number	Number
	386	37	332	17
Age (IPEDS categories) AGES 25 AND OLDER	Number	Number	Number	Number
	368	91	261	16
Age (IPEDS categories) AGES 24 AND YOUNGER	Number	Number	Number	Number
	732	84	619	29
Age (IPEDS categories) AGE NOT AVAILABLE IN ADMINISTRATIVE RECORDS (E.G., IPEDS, FAFSA, ETC.)	Number 17	Number 5	Number 12	Number 0

Calendar year 2020: Enrollment status for all degree/certificate seeking students

 $^{\rm b)} \quad \text{Complete the following table} \\$

	Number of degree/certificate seeking students enrolled during the calendar year	Number of degree/certificate seeking students who completed a program at your institution during the calendar year	Number of degree/certificate seeking students who did not complete calendar year but were still enrolled at your institution (i.e., last enrollment record at the end of the calendar year is not a withdraw record)	Number of degree/certificate seeking students who did not complete calendar year and withdrew from your institution (i.e., no completion record and the last enrollment record at the end of the calendar year is a withdraw record)
Gender (IPEDS categories) WOMEN	Number 762	Number 132	Number 590	Number 40
Gender (IPEDS categories) MEN	Number 393	Number 44	Number 330	Number 19

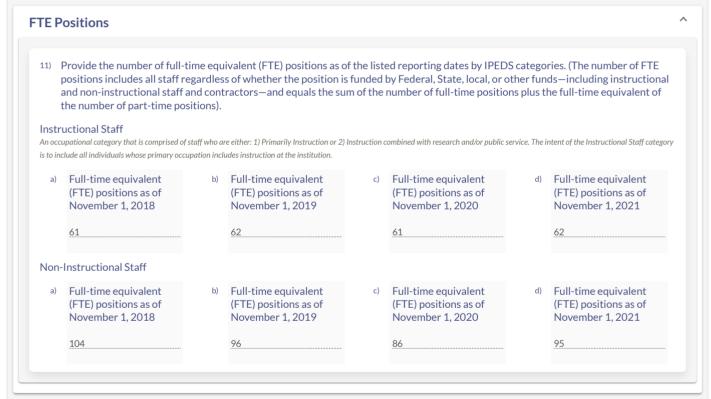
	Number of degree/certificate seeking students enrolled during the calendar year	Number of degree/certificate seeking students who completed a program at your institution during the calendar year	Number of degree/certificate seeking students who did not complete calendar year but were still enrolled at your institution (i.e., last enrollment record at the end of the calendar year is not a withdraw record)	Number of degree/certificate seeking students who did not complete calendar year and withdrew from your institution (i.e., no completion record and the last enrollment record at the end of the calendar year is a withdraw record)
Age (IPEDS categories) AGES 25 AND OLDER	Number 414	Number 89	Number 294	Number 31
Age (IPEDS categories) AGES 24 AND YOUNGER	Number 711	Number 86	Number 597	Number 28
Age (IPEDS categories) AGE NOT AVAILABLE IN ADMINISTRATIVE RECORDS (E.G., IPEDS, FAFSA, ETC.)	Number 30	Number 1	Number 29	Number 0

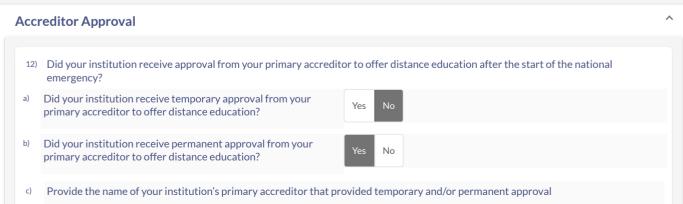
Calendar year 2019: Enrollment status for all degree/certificate seeking students

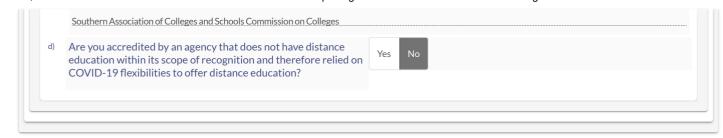
c) Complete the following table

	Number of degree/certificate seeking students enrolled during the calendar year	Number of degree/certificate seeking students who completed a program at your institution during the calendar year	Number of degree/certificate seeking students who did not complete calendar year but were still enrolled at your institution (i.e., last enrollment record at the end of the calendar year is not a withdraw record)	Number of degree/certificate seeking students who did not complete calendar year and withdrew from your institution (i.e., no completion record and the last enrollment record at the end of the calendar year is a withdraw record)
Gender (IPEDS categories) WOMEN	Number 843	Number 162	Number 640	Number 41
Gender (IPEDS categories) MEN	Number 367	Number 54	Number 295	Number 18
Age (IPEDS categories) AGES 25 AND OLDER	Number 457	Number 113	Number 315	Number 29
Age (IPEDS categories) AGES 24 AND YOUNGER	Number 707	Number 97	Number 584	Number 26

	Number of degree/certificate seeking students enrolled during the calendar year	Number of degree/certificate seeking students who completed a program at your institution during the calendar year	Number of degree/certificate seeking students who did not complete calendar year but were still enrolled at your institution (i.e., last enrollment record at the end of the calendar year is not a withdraw record)	degree/certificate seeking students who did not complete calendar year and withdrew from your institution (i.e., no completion record and the last enrollment record at the end of the calendar year is a withdraw record)
Age (IPEDS categories) AGE NOT AVAILABLE IN ADMINISTRATIVE RECORDS (E.G., IPEDS, FAFSA, ETC.)	Number 46	Number 6	Number 36	Number 4







Website Policies | API Documentation | Glossary | About the Data | Grantee Help | Data Download ED.gov